

Entrance Courtyard View

The plantings in the rendering are provided for contextual and illustrative purposes only and not reflective of the landscape plan.

APARTMENT COUNT								
				affordables				
	1 br	2 br	3 br	1 br	2 br	3 br	totals	
Ground fl.	-	-	-	-	-	-	-	
1st fl.	4	11	1	-	2	2	20	
2nd fl.	5	12	2	1	2	-	22	
3rd fl.	4	12	2	-	2	-	20	
totals	13	35	5	1	6	2	62	

Indoor Parking: 77

GROSS BUILDING AREA *				
FLOOR				
Ground Fl.	29,543 SF			
1st FL.	28,370 SF			
2nd FL.	28,883 SF			
3rd FL.	28,883 SF			
TOTAL	115,679 SF			
* EXCLUDES BA	LCONIES			

Drawing List

PB-100 Rendering PB-200 Ground Floor Plan PB-201 1st Floor Plan PB-202 2nd Floor Plan PB-203 3rd Floor Plan
PB-300 Elevations PB-301 Elevation, Roof Plan

Gillette Crossing

621 Valley Road Long Hill, N.J.

Block: 10801 Lot: 3

DEVELOPER: ELITE PROPERTIES
PO BOX 4449
WARREN, N.J. 07059
t: 908.757.7744
w: www.elitep.com

ARCHITECT:

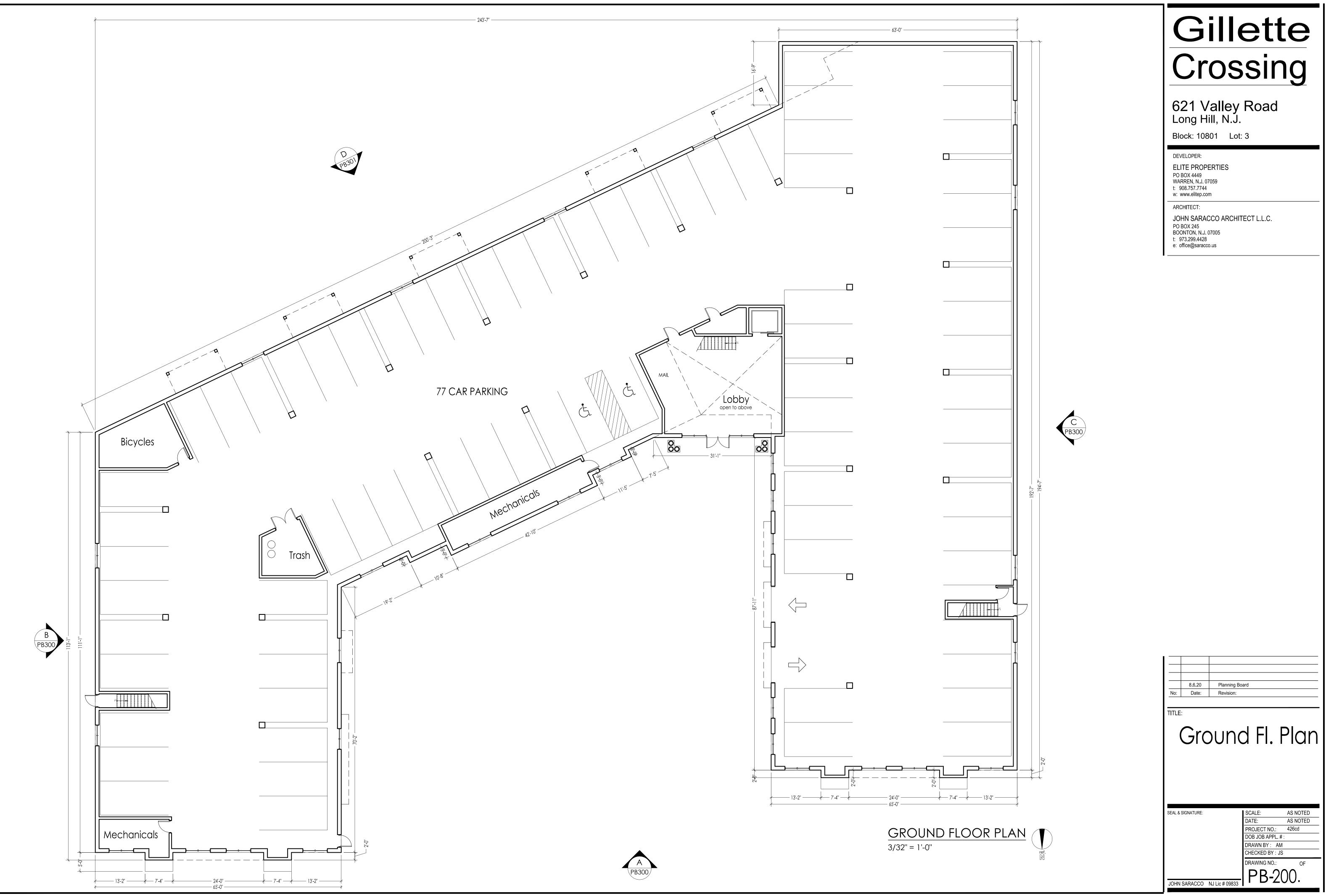
JOHN SARACCO ARCHITECT L.L.C.
PO BOX 245
BOONTON, N.J. 07005
t: 973.299.4428
e: office@saracco.us

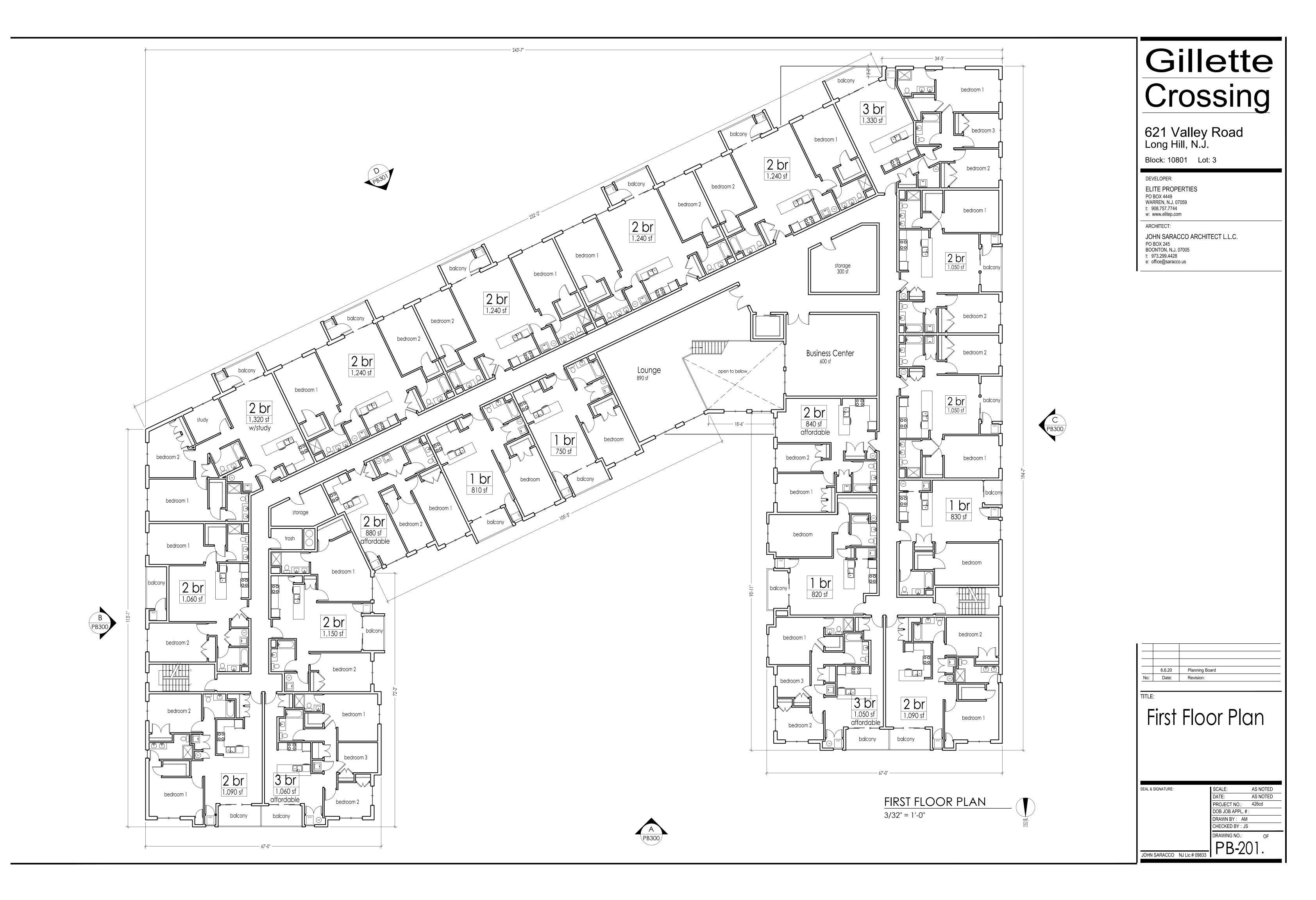
	8.6.20	Planning Board
No:	Date:	Revision:

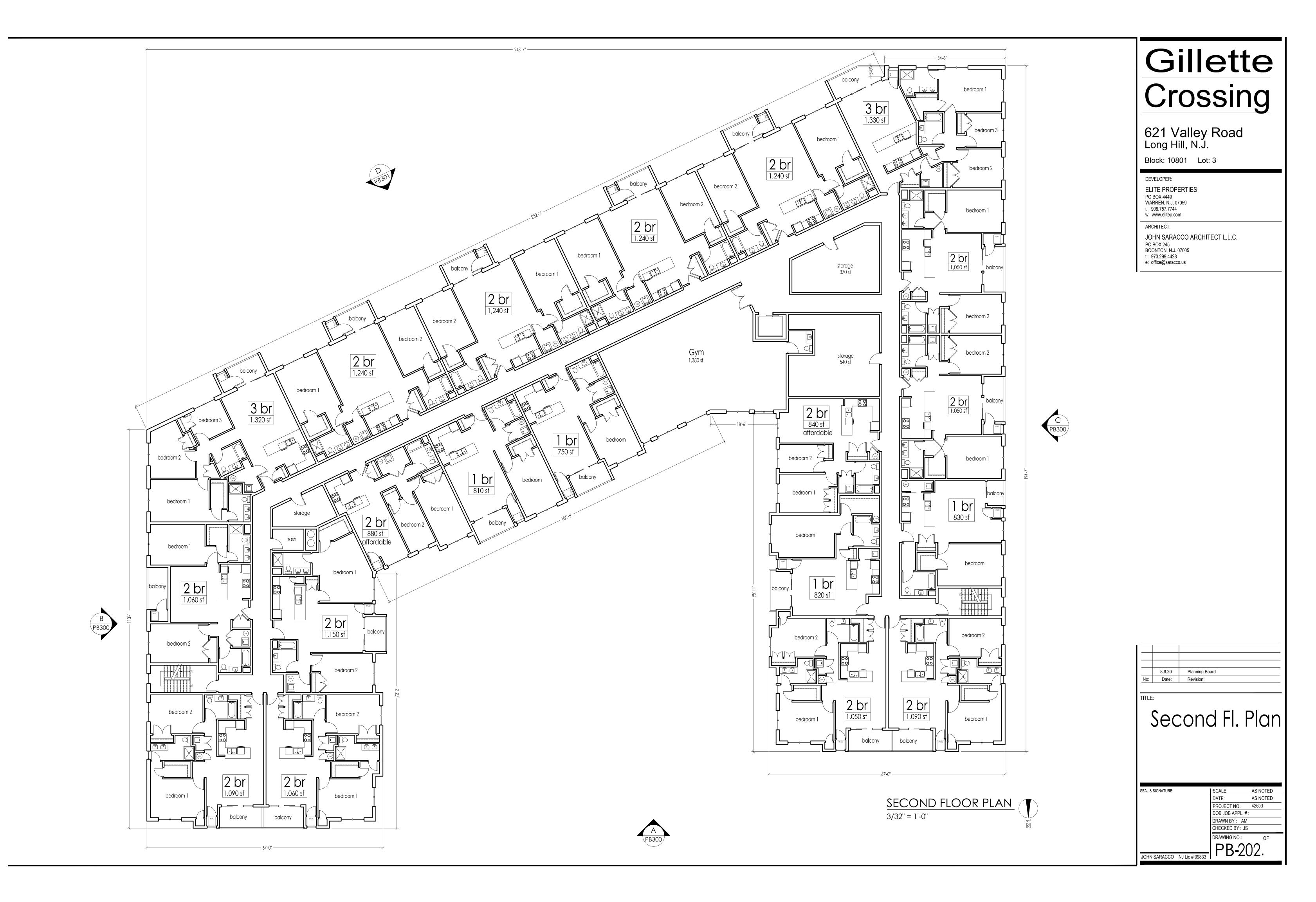
Rendering

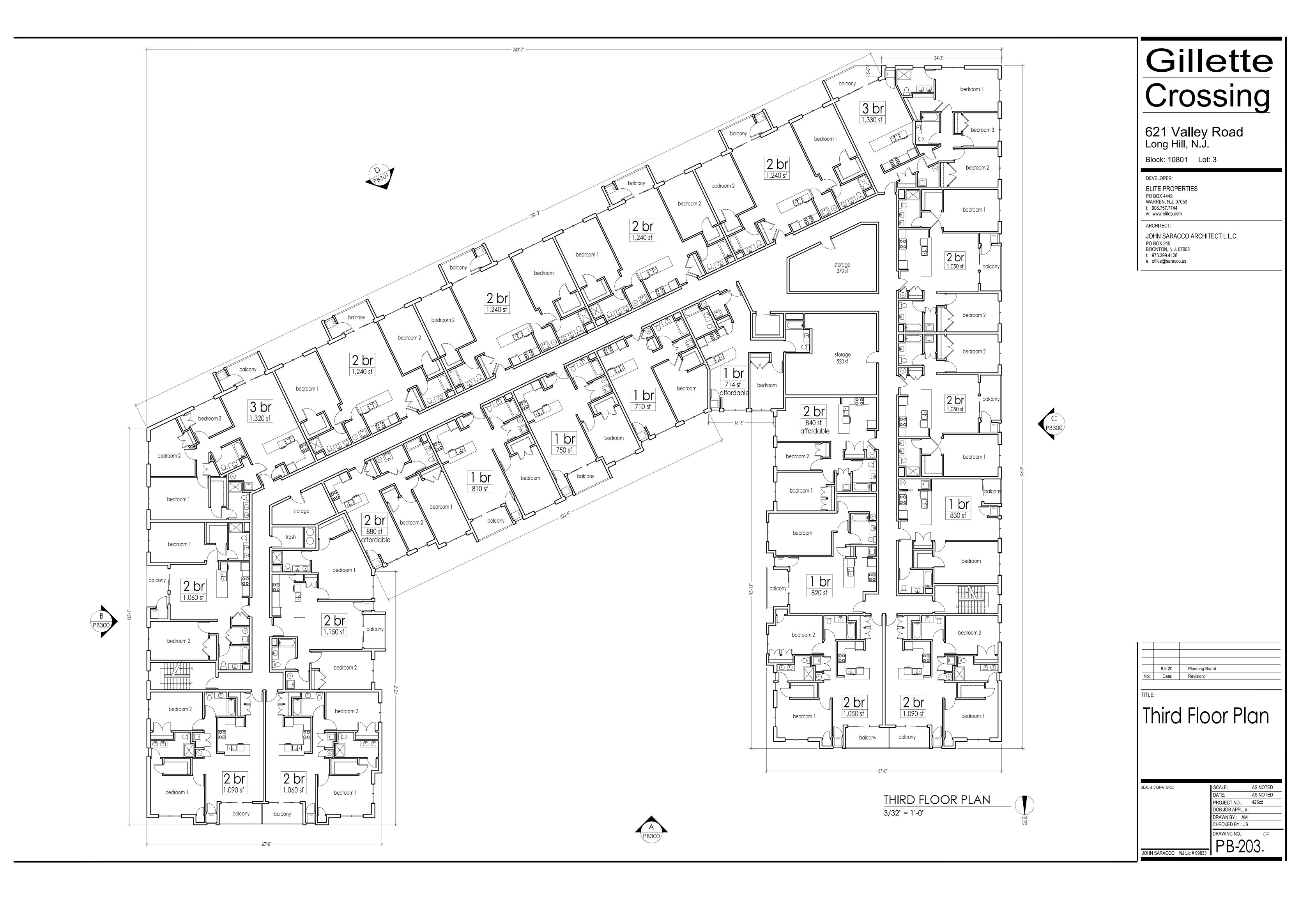
SEAL & SIGNATURE: SCALE: DATE: AS NOTED PROJECT NO.: 426cd DOB JOB APPL. #: DRAWN BY: AM CHECKED BY: JS DRAWING NO.: PB-100.

JOHN SARACCO NJ Lic # 09833













Gillette Crossing

621 Valley Road Long Hill, N.J.

Block: 10801 Lot: 3

DEVELOPER: ELITE PROPERTIES PO BOX 4449
WARREN, N.J. 07059
t: 908.757.7744
w: www.elitep.com

ARCHITECT: JOHN SARACCO ARCHITECT L.L.C.
PO BOX 245
BOONTON, N.J. 07005
t: 973.299.4428
e: office@saracco.us

Date:

SEAL & SIGNATURE:

JOHN SARACCO NJ Lic # 09833

Roof Plan

Elevation

SCALE: DATE:

PROJECT NO.: 426cd DOB JOB APPL. #:

DRAWN BY: AM CHECKED BY: JS

DRAWING NO.:

AS NOTED

